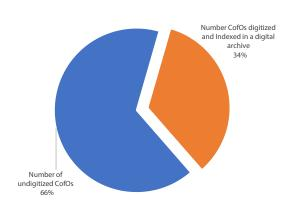
## STATISTICS OF CERTIFICATE OF OCCUPANCY ISSUED BY THE KEBBI STATE GEOGRAHIC INFORMATION SYSTEM (KEBGIS)

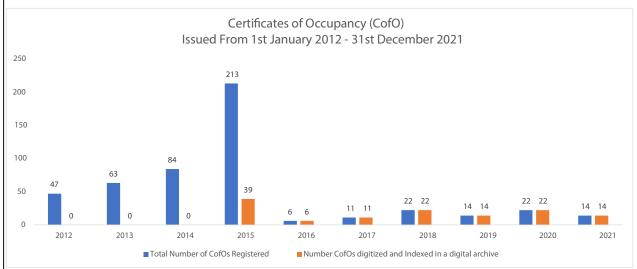
Certificates of Occupancy (CofO)

Issued From 1st January 2012 - 31st December 2021

| Description/<br>Year | Total Number of<br>CofOs Registered | Number CofOs<br>digitized and Indexed<br>in a digital archive | Number of undigitized CofOs |
|----------------------|-------------------------------------|---|-----------------------------|
| 2012                 | 47                                  | 0   | 47                          |
| 2013                 | 63                                  | 0   | 63                          |
| 2014                 | 84                                  | 0   | 84                          |
| 2015                 | 213                                 | 39  | 174                         |
| 2016                 | 6                                   | 6   | 0                           |
| 2017                 | 11                                  | 11  | 0                           |
| 2018                 | 22                                  | 22  | 0                           |
| 2019                 | 14                                  | 14  | 0                           |
| 2020                 | 22                                  | 22  | 0                           |
| 2021                 | 14                                  | 14  | 0                           |
| Total                | 496                                 | 128   | 368                         |

Number of CofOs Digitized and Indexed from the Total Number of CofOs Resgistered in Kebbi State (1st January 2021 - 31st December 2021)





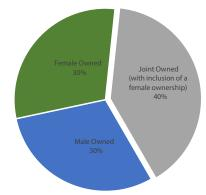
## Ownership of Registered CofOs issued by Gender (both digitized and undigitized)

|  | Number of CofOs Issued           |   |  |  |
|--|----------------------------------|---|--|--|
| Ownership Type   | 1st Jan 2021 - 31st<br>Dec. 2021 | 1st Jan 2022 - Sept<br>2022<br>(if available) |  |  |
| Male Owned   | 13                               | 33  |  |  |
| Female Owned   | 1                                | 0   |  |  |
| Joint Owned<br>(with inclusion of a<br>female ownership) | 0                                | 0   |  |  |
| Total  | 14                               | 33  |  |  |

Click to Download (Provide download URL)

Signed: General Manager, Kebbi State Geographic Information System Agency

Gender spread of **Kebbi** State CofOs (CofOs Issued between 1st January 2021 - 31st December 2021)



Published 14:03pm, 8 December, 2022